

Supplies Needed

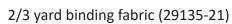


1 yard light print (29133-11)

1	0X	SAV2
		SANK
K		
	and the second second	

2 1/4 yards medium print (29131-19)





3 3/4 yards backing fabric (29132-31)

Cutting Instructions

From the light print cut: 3 strips 8 1/2" x width of fabric; subcut (12) squares, 8 1/2" x 8 1/2" (A)

From the medium print cut: 8 strips 8 1/2" x width of fabric; subcut (31) squares, 8 1/2" x 8 1/2" (B)

From the panel cut: 20 block squares, 8 1/2" x 8 1/2" (C) Note: you will have 4 unused blocks

Visit my YouTube channel, Coriander Quilts, for a video preview of Calico Check. Coriander Quilts by Corey Yoder

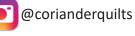
Calico Check Finished Quilt Size: 56" x 72"

Calico Check is a simple to piece, fast to finish quilt featuring fabrics from my Beautiful Day fabric collection for Moda Fabrics. Utilizing the panel from Beautiful Day adds a special touch of applique to this quilt without adding extra time.

0		XX	*	灏	್ಟಿದ್ದ
	(\bigcirc)				
×.	0,0	000	Ó,	-8-	0
	IJŬ ₩0(@				

1 red Beautiful Day panel (29130-32)

64" x 80" piece of batting





Cutting Instructions Continued

From the binding fabric cut: 7 strips 2 1/2" x width of fabric; trim selvages then sew the strips together to create continuous binding

From the backing fabric cut: 2 rectangles 65" x width of fabric; sew the rectangles together to form backing measuring approximately 65" x 84"

Quilt Top Construction

Use a 1/4" seam allowance

70

23

yes.

234

0

2

03.

20 2

03 2

ye.

0

200

ye

2 Z

60 yes.

2

0

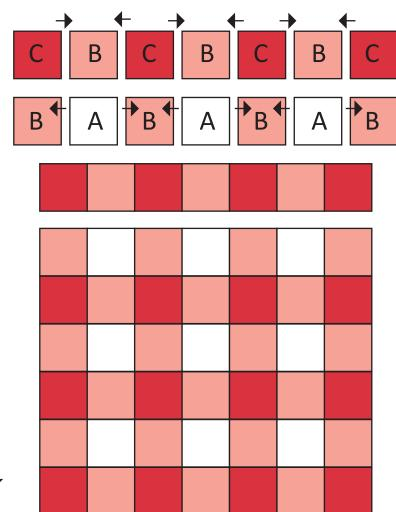
ž

Se

×°

60 Ye.

1. Lay out the A, B, & C pieces as illustrated. Sew the pieces together. In each row, press toward (B). Sew the rows together pressing one direction. The completed quilt top will measure $56 \frac{1}{2}$ x 72 $\frac{1}{2}$.



Finishing the Quilt

Baste the quilt top, batting and backing fabric together using your preferred method. Quilt as desired and bind using the 2 1/2'' prepared binding strips.

Quilter, David Hurd, of Quilting by David quilted my quilt using the quilting design, Keryn's Camellia.

Visit my YouTube channel, Coriander Quilts to see my completed Calico Check quilt.

Visit my YouTube channel, Coriander Quilts, for a video preview of Calico Check.

@corianderquilts

corianderquilts.com