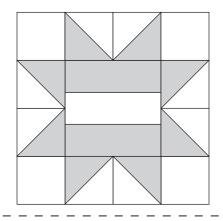


Join the Moda Blockheads Facebook group for more info and updates! @modαfαbrics @@f •





Autograph Star

by Barbara Groves of Me and My Sister Designs

I'm absolutely terrible at making labels for my quilts! About the best I ever do is to write my name on the back side along the binding (and that barely happens). So starting this adventure with a block that can actually be used to label my quilt was the best idea I could come up with! My quilt label-making is out of the way and won't be put off until after quilting — or not done at all.

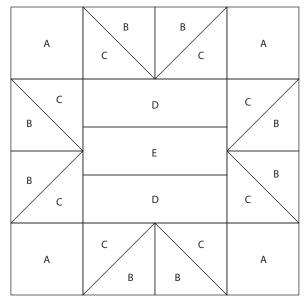
Ready, Set, GO Blockheads 5!

C@meandmysisterdesigns

💥 meandmysisterdesigns.com

Cutting Instructions

Qty	6" finished block	12" finished block
4	2" squares (A)	3 ½" squares (A)
4	2 ½" squares (B)	4" squares (B)
4	2 ½" squares (C)	4" squares (C)
2	1 ½" x 3 ½ rectangles (D)	2 ½" x 6 ½" rectangles (D)
1	1 ½" x 3 ½ rectangle (E)	2 ½" x 6 ½" rectangle (E)



Use this block to plan color and fabric placement!

My Swatches









Join the Moda Blockheads Facebook group for more info and updates! @modafabrics @@f



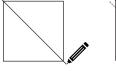
Piecing Instructions

Step 1

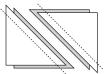
On the wrong side of each B square, draw a line from one corner to the opposing corner as shown.

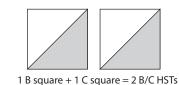
Place B and C squares right sides together. Stitch a scant ¼" seam on both sides of the drawn line. Cut the square apart on the line to yield 2 HSTs, and press the seams to the darker triangles (C).

Repeat to make 8 B/C HSTs. Trim HSTs to 2" (6" block) or 3 1/2" (12" block).









3 ½″ or

6 1/2'

3 ½" or 6 ½"



2″ or 3 1/2

Step 2

Lay out D and E rectangles as shown.

Join to make the center unit measuring 3 ½" (6" block) or 6 ½" (12" block).

Step 3

Lay out A squares, B/C HSTs, and center unit as shown.

Join units to make the full block. Trim to 6 ½" or 12 ½".

Step 4

Bonus option: Embroider a message on the E rectangle and use this block as a label for your finished project!



Slockh ondr.

Donny Osmond.

Get to know Barb...



I know the stars have aligned when... I find forgotten chocolate in my pantry!



If I could wish on a star, I'd wish for... World peace!

Star Trek, Star Wars, or Dancing With the Stars? Dancing With the Stars.

I'd be totally star-struck if I could meet...



Autograph Star by Barbara Groves | Me and My Sister Designs

